
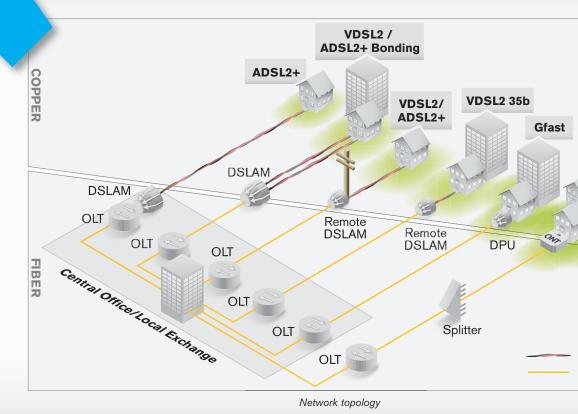
# FTTdp and Gfast Reference Poster

## WHERE COPPER MEETS FIBER



Whether fiber stops at the central office/ local exchange or goes all the way to the home, and whether DSL is a few hundred or a few thousand meters, optical fiber and copper are not just pairing up in FTTx scenarios.

They are also pairing up in test tools.



## OPTICAL PHYSICAL LAYER TESTING


## **Connector inspection**


Required to prevent high loss and reflectance as well as permanent damage to network equipment

### Causes

- Contamination from dust, isopropyl alcohol, oil from hands, mineral oils, index-matching
- gel, epoxy resin, oil-based black ink and gypsum • Physical damage (scratches and chips) to the connector endface







Fiber inspection solutions

Clear







(wet, dry or hybrid method)

## **10G-PON**

### 10G-PON is now the defacto deployment scheme to increase bandwidth both up- and downstream, replacing standard GPON

- Defined in ITU-T G.987
- Uses Ethernet, TDM or TDMA protocol
- Voice, data, triple-play applications
- Up to 20 km, with a split ratio up to 1:256
- Asymmetric (10G down and 2.5G up) or symmetric (10G up and down)
- Nominal wavelengths (up/down): • XG and XGS PON: 1270/1577 nm
- NG-PON: 1524-1544/1596-1603 nm
- May overlay legacy GPON (1490/1550/1310 nm)

### Required to make sure that a network meets system specifications or network standards Budget loss

**Fiber characterization** 

- Reflectance and return loss
- Fiber length
- Poor connections
- Microbends
- Bad splices
- Bad drop cable
- Faulty ONT
- Macrobends
- Fiber breaks
- Faulty splitter branches

## OTDR: The tool of choice for end-to-end fiber link characterization







iOLM: Intelligent Optical Link Mapper

## Live field reporting

## Edit, analyze and document all your work while boosting reporting productivity

- - minimal risk of error\* FastReporter 2 • A single software solution to manage your data and generate reports for all your optical layer test applications • Faster job completion, and faster transition to the next job





Analyze multiple

\*Available only or FTB-1, FTB-1 V2 and FTB-2 platforms

## THE PERFECT FIELD TOOL FOR END-TO-END FTTx CHARACTERIZATION



## MaxTester 730C

- Fully featured, entry-level, dedicated OTDR with tablet-inspired design, suitable for:
- FTTx/PON testing though splitters (up to 1 x 128)
- Access network testing (P2P)
- Metro links testing (P2P)
- Live fiber troubleshooting

## iOLM

### Intelligent and dynamic application that turns complex OTDR trace analysis into a one-touch task.

- One-touch, automatic analysis and clear link view display
- Automatic parameter settings and clear go/no-go results
- Accurate analysis with Link-Aware technology<sup>™</sup>
- Identification of each event and fiber link status
- Prompt diagnosis to fix network issues quickly and efficiently
- Generates OTDR trace files (.sor)

## Test automation systems

## EXFO Connect

Automated and dynamic, cloud-hosted, asset-management system

## **TestFlow**

Field test automation and analytics solution that orchestrates test processes and flow of information.

## EXF0.com/FTTx





## Cleaning devices









Ports

2

4

8

16

32

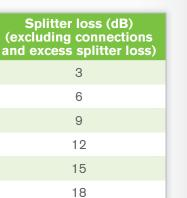
64





Copper pair Fiber







· Live data analysis with direct on-site report generation and



## Document your network

## **TESTING COPPER TWISTED PAIRS AND GFAST/VDSL2 PERFORMANCE**

## Copper twisted pair characterization

The copper plant must be free of performance-limiting faults that will restrict or prevent subscribers from the enjoyment of advanced services, such as OTT video streaming, IPTV, VoIP, gaming, social media and web browsing. Detecting and locating faults efficiently is key to ensure the rapid installation and repair of subscriber Gfast or VDSL2 circuits.

## **Key performance indicators**

**Automated test scripts** 

to assess key performance

pass/fail thresholds

**Fault location** 

**RFL/K-Test** 

Loop length

Standard

Maximum Aggregate Speed

Maximum Bandwidth

Vectoring Supported

Technology Co-existance

Line Coding Used

Tone Spacing

TDD or FDD

100

900

800

700

500

400

Typical Deployment Distance

TDR

TDR

DVOM Suite of copper measurements AC voltage (400 V) DC voltage (280 Vrms) indicators and evaluate against Shorts/resistance Opens/capacitance  $1G\Omega$  leakage/insulation resistance up to 500 V Ground resistance/station ground

As operators are faced with increasing competition and demands from subscribers for more

VDSL2-35b

ITU-T G.993.2/

Annex Q

350 Mbit/s

< 550 m

35 Mhz

DMT

4.3125 kHz

FDD

Yes

Voice

Profile: G.fast sync only

Sync Time: 0:00:55

Downstream bit rate Mbit/s

750.72

563.04

375.36

187.68

bandwidh and faster speeds, the latest technologies of Gfast, VDSL2-35b and VDSL2-17a

bonding deliver, allowing operators to maximize their delivery of services to subscribers

ITU-T G.9700/

ITU-T G.9701

1 Gbit/s

< 250 m

106 Mhz

DMT

51.75 kHz

TDD

Always

Voice/ADSL2+/

VDSL2-17a

200 250 300 450 500

Loop Length (meters

- G.fast

– VDSL2-35b

VDSL2-17a

- VDSL2-17a Bonded

Gfast and VDSL2 Performance Validation

while remaining competitive with aggregate data rates of up to 1 Gbit/s.

## Balance Stressed (energized) Longitudinal Resistive Noise

Metallic/voiceband Power influence Wideband to 30 MHz Impulsive (REIN, PEIN, SHINE)

VDSL2-17a

ITU-T G.993.2

150 Mbit/s

< 1000 m

17.7 Mhz

DMT

4.3125 kHz

FDD

Yes

Voice

Pass

G.Fast

6.50 dB 780.547 Mbit/s

193.084 Mbit/s

975.079 Mbit/s

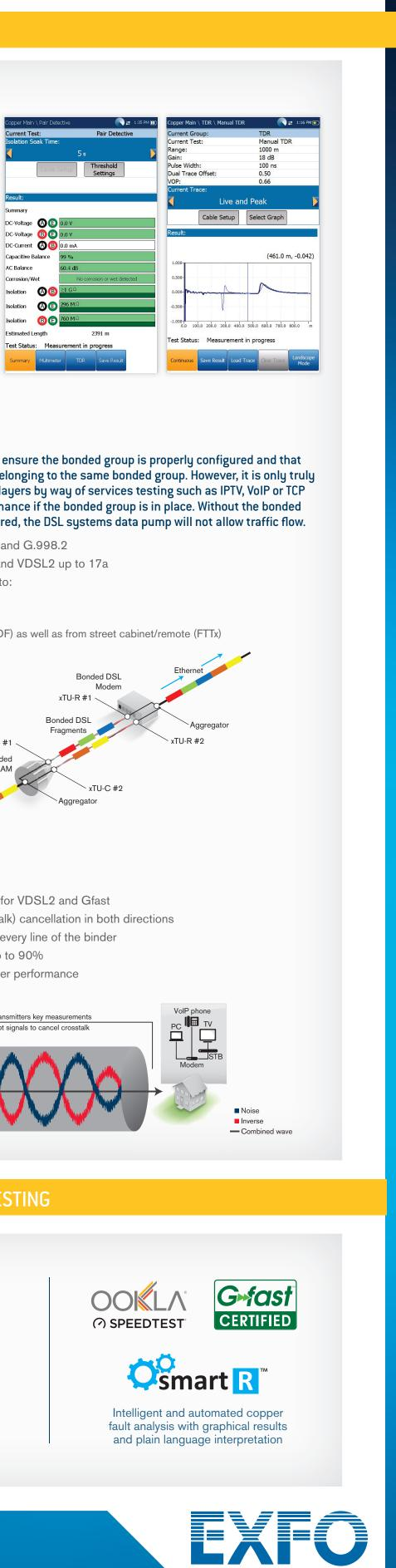
- 139.02

- 92.68

Upstream bit rate Mbit/s

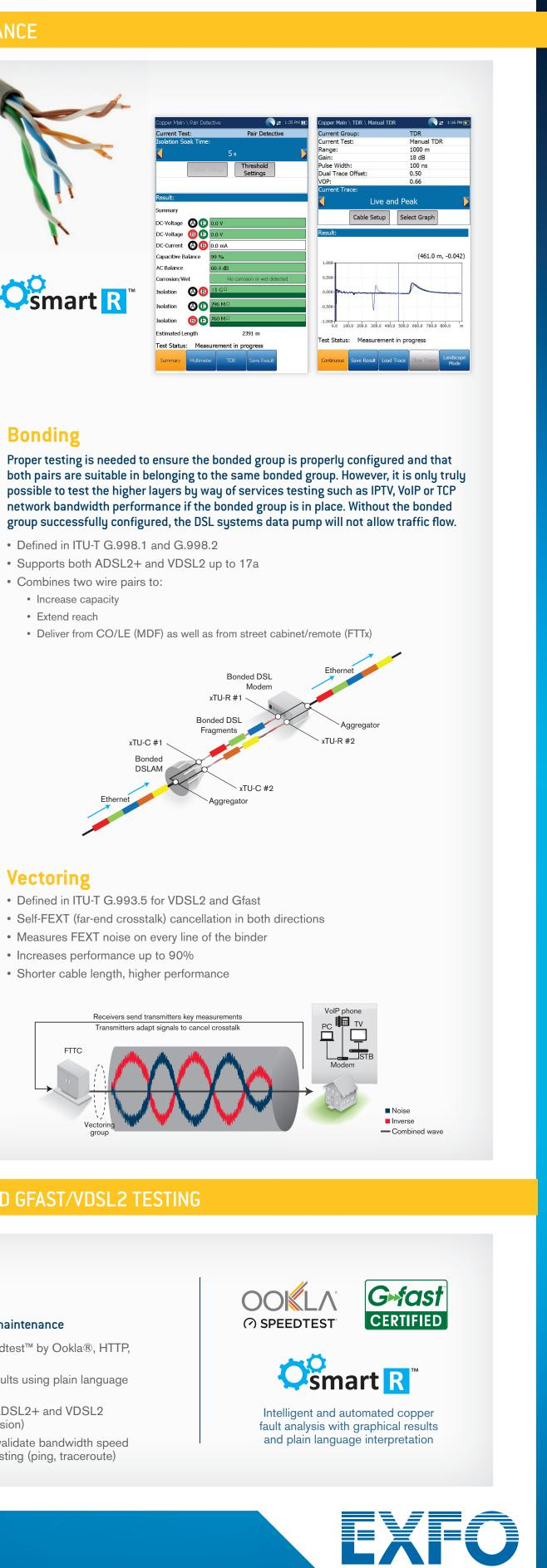
Press 🛹 for details





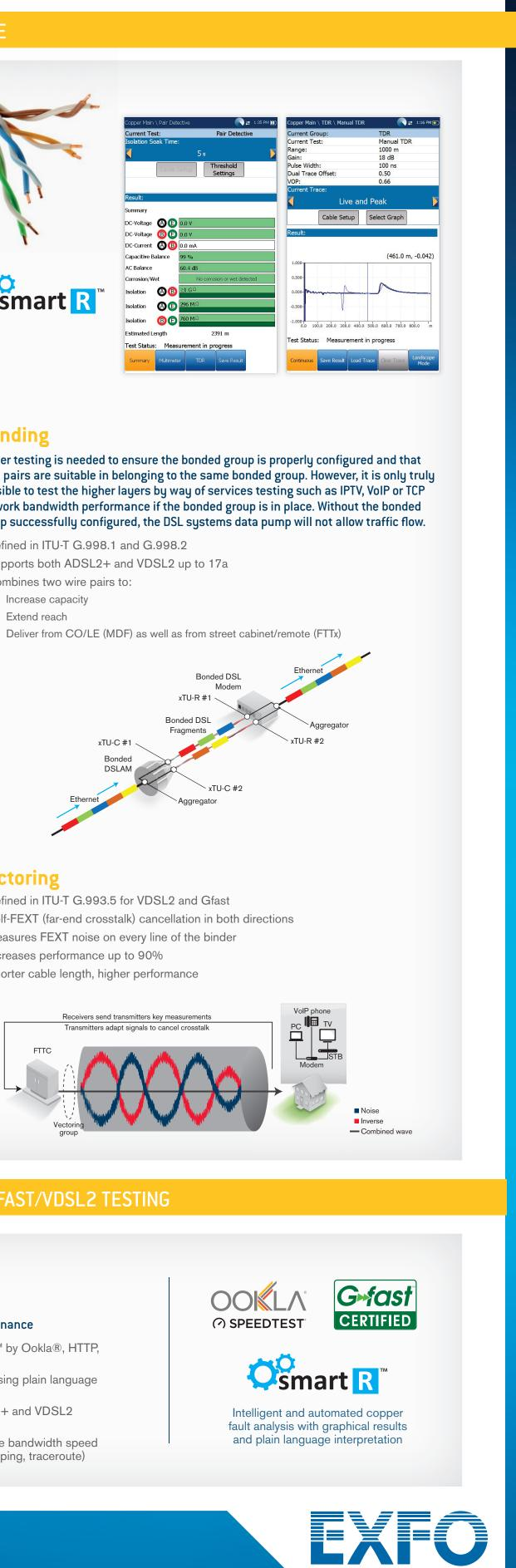
## Bonding

- Defined in ITU-T G.998.1 and G.998.2
- Supports both ADSL2+ and VDSL2 up to 17a
- Combines two wire pairs to:
- Extend reach



## Vectoring

- Defined in ITU-T G.993.5 for VDSL2 and Gfast
- Self-FEXT (far-end crosstalk) cancellation in both directions
- Increases performance up to 90%
- Shorter cable length, higher performance

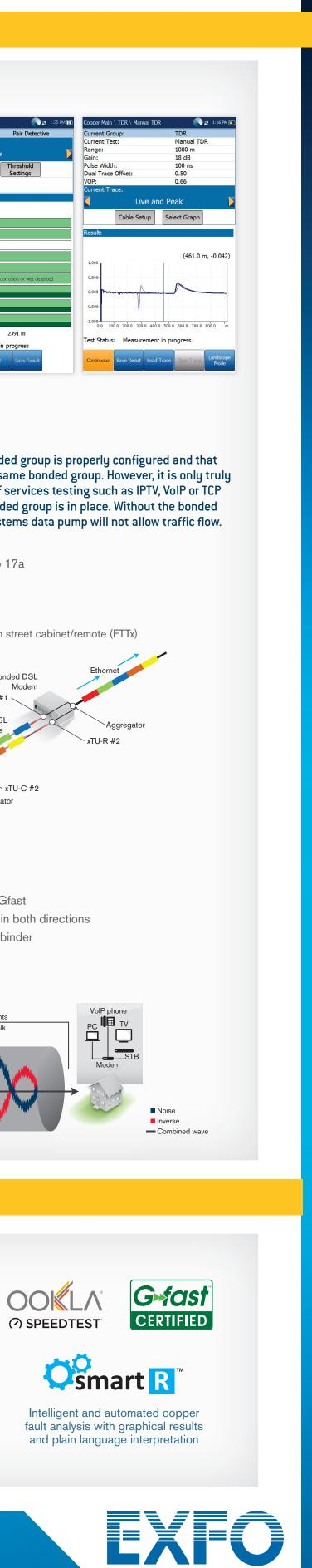


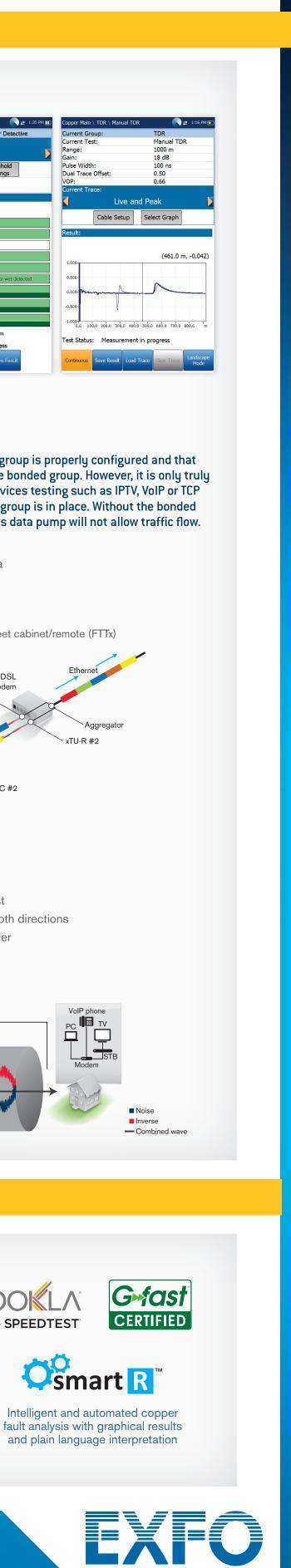
## THE PERFECT INSTALLATION AND REPAIR TOOL FOR COPPER AND GFAST/VDSL2 TESTING

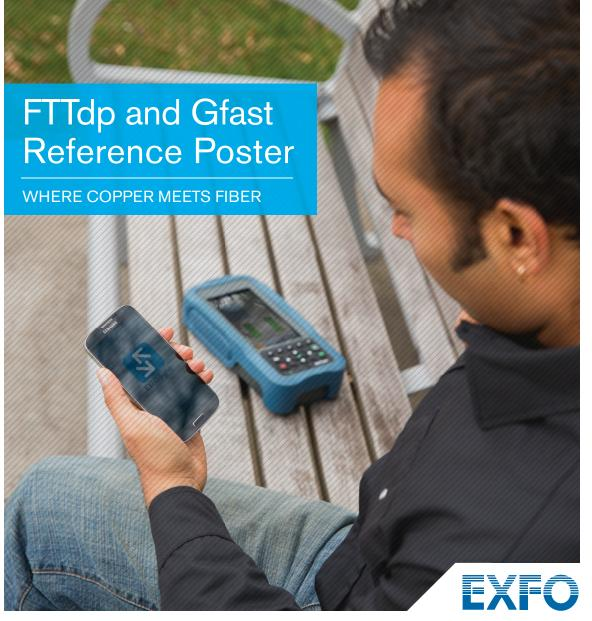


## MaxTester 635G

- Handheld solution for ultra-broadband installation and maintenance
- Validate bandwidth performance and speed using Speedtest<sup>™</sup> by Ookla®, HTTP, FTP or iPerf
- SmartR<sup>™</sup> features automatically analyze metallic test results using plain language and graphics to identify and locate faults
- Easily determine Gfast and VDSL2 bit rates; supports ADSL2+ and VDSL2 bonding, vectoring and G.INP (physical layer retransmission)
- Triple-play testing to ensure VoIP quality against MOS, validate bandwidth speed performance, and perform basic network connectivity testing (ping, traceroute)









Toll-free (USA and Canada) +1 800 663-3936 WWW.EXFO.com

400, avenue Godin Québec (Québec) G1M 2K2 CANADA T: +1 418 683-0211 F: +1 418 683-2170

## ΕΧΕΟ ΗΕΑΟΟΝΑRTERS

Õ

© 2017 EXFO Inc. All rights reserved. Printed in Canada 17/08 20170513V3 €